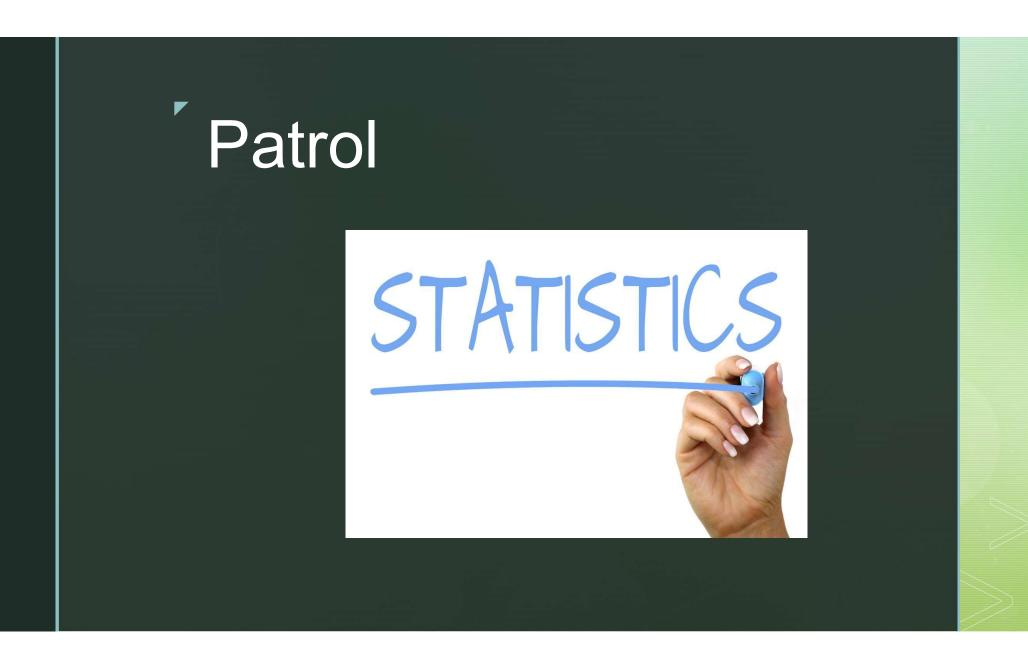
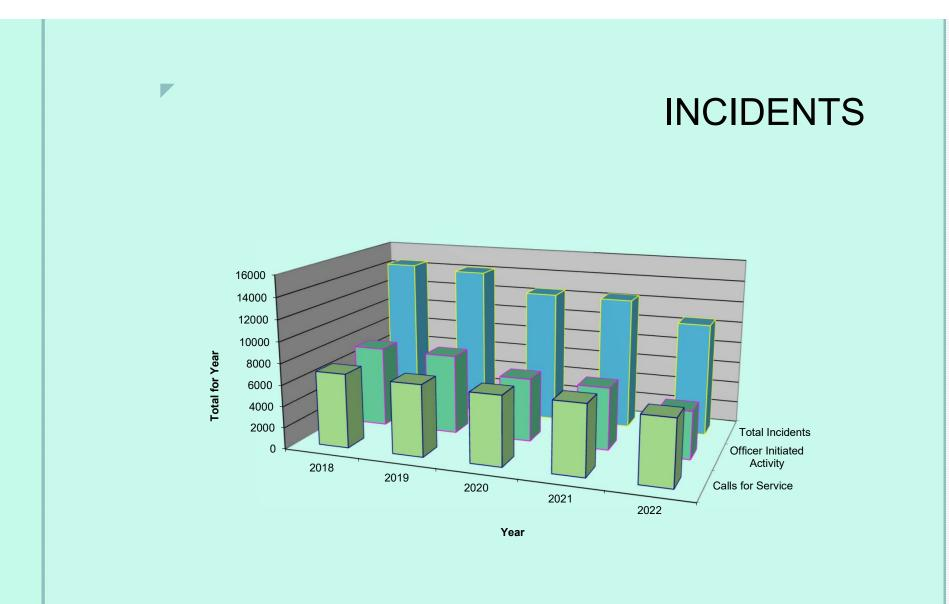
# 2022 Powell Police Department Annual Report





	2018	2019	2020	2021	2022
Total Incidents:	14527	14185	12458	12398	10573
Calls for Service	6960	6715	6503	6545	6109
Officer Initiated Incidents	7567	7470	5955	5853	4464
Traffic Stops	2055	1985	852	1009	1046
Other OIA Incidents	5512	5485	5103	4844	3418
Business/Building Checks	2064	2466	2893	2729	1778
Vehicle/Pedestrian Checks	84	63	31	13	17
Total Officer Reports:	939	770	733	695	682
Accident	121	120	107	114	116
Crime	704	533	499	410	409
Incident	113	115	124	169	156
Unclassified	1	2	3	2	1
Total Misdemeanor/Felony Arrests:	602	366	286	216	211
Misdemeanor Arrests	556	351	268	186	193
Felony Arrests	46	15	18	30	18
Total Citations:	2353	3382	1754	1551	1703
Misdemeanor-Criminal	419	8	80	59	60
Vehicle-Parked	22	45	16	20	12
Vehicle-Traffic	827	750	366	1185	486

Patrol

Statistics

### Incident Trends

	<u>2018</u>	<u>2019</u>	<u>2020</u>	<u>2021</u>	<u>2022</u>		<u>2018</u>	<u>2019</u>	<u>2020</u>	<u>2021</u>	<u>2022</u>
911 Hang Up	221	114	153	245	202	MVC	173	160	153	142	178
Animal Calls	912	842	838	707	886	Opendoor	149	65	215	128	44
AOA	595	456	394	443	414	Parking	420	449	268	233	297
Barwalks	61	54	47	33	5	Probation(checks/violations)	54	30	21	8	8
Welfare											
(Child/Adult)	213	266	150	240	221	Property Lost/Found	323	326	358	326	335
Citcon	1131	1198	707	550	329	Property Damage	57	94	74	67	53
Civil	117	85	87	106	76	REDDI	54	40	36	25	32
Disturb	140	132	161	137	121	Security Checks	1910	2401	2664	2574	1734
Domestic	98	88	91	98	97	Suspicious Activities	331	307	284	260	284
Extra patrol	73	84	67	83	118	Thefts	97	95	84	71	68
Fraud	63	49	59	69	58	VIN	523	539	567	613	552
Hazard	225	168	113	173	99	Warrant Attempts	50	68	34	26	21
Miscasst	1600	1554	1619	1576	1573						



### **Traffic Violations**

#### WARNINGS

Speed	379
Insurance	32
Registration	88
Lane Changes	25
Lights (headlight,taillight,brakes)	158
FTY	15
FTS	73
Turn Signals	3
Careless	11
Backing	9
Driving While Using Cellular Device	9

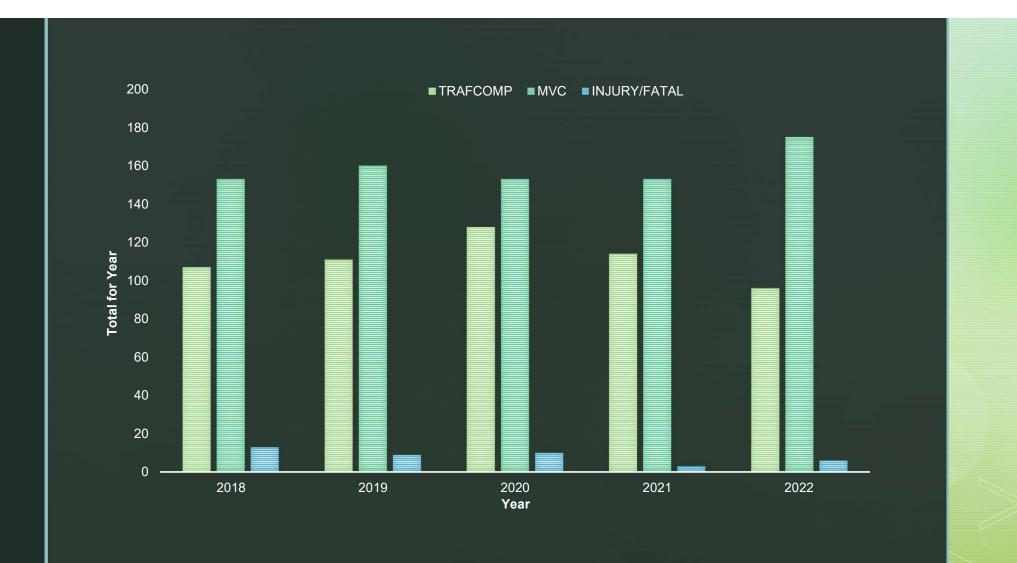


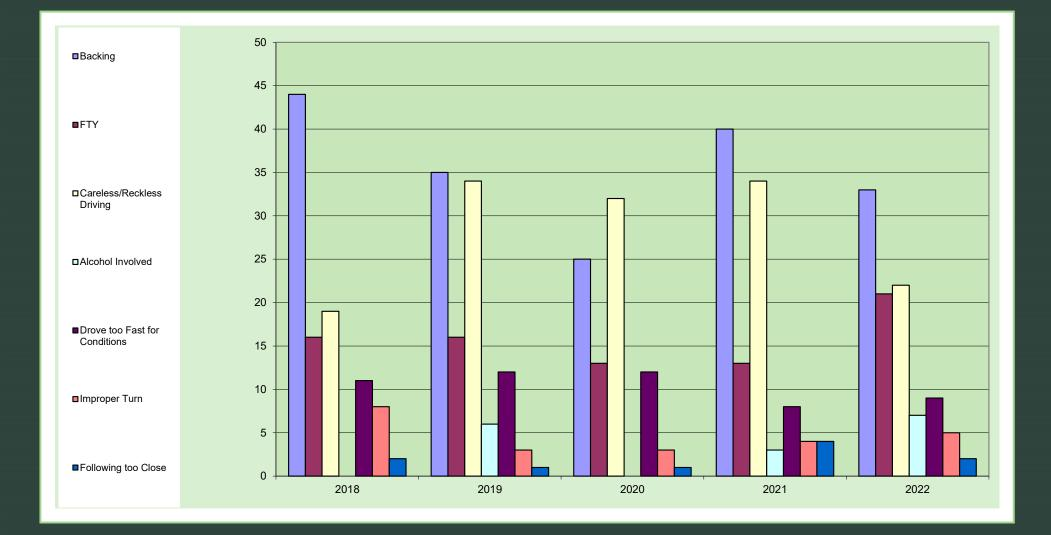
#### **CITATIONS**

Speeding	75
Speeding in a School Zone	17
Driving While Under Suspension	22
Compulsory Insurance	46
Registration	34
DWUI	18
Careless Driving	14
Seat Belts Required	3
Backing w/o Caution	0
Driving While Using Cellular Device	1

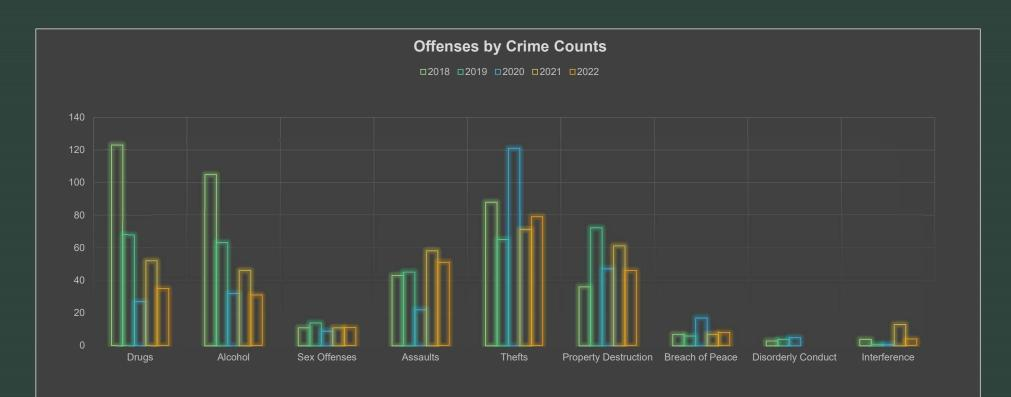


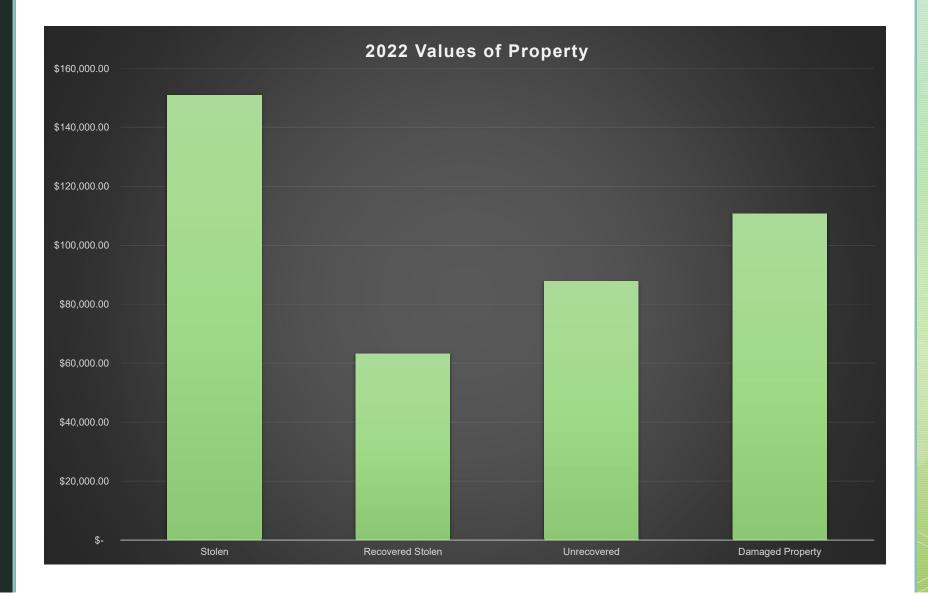


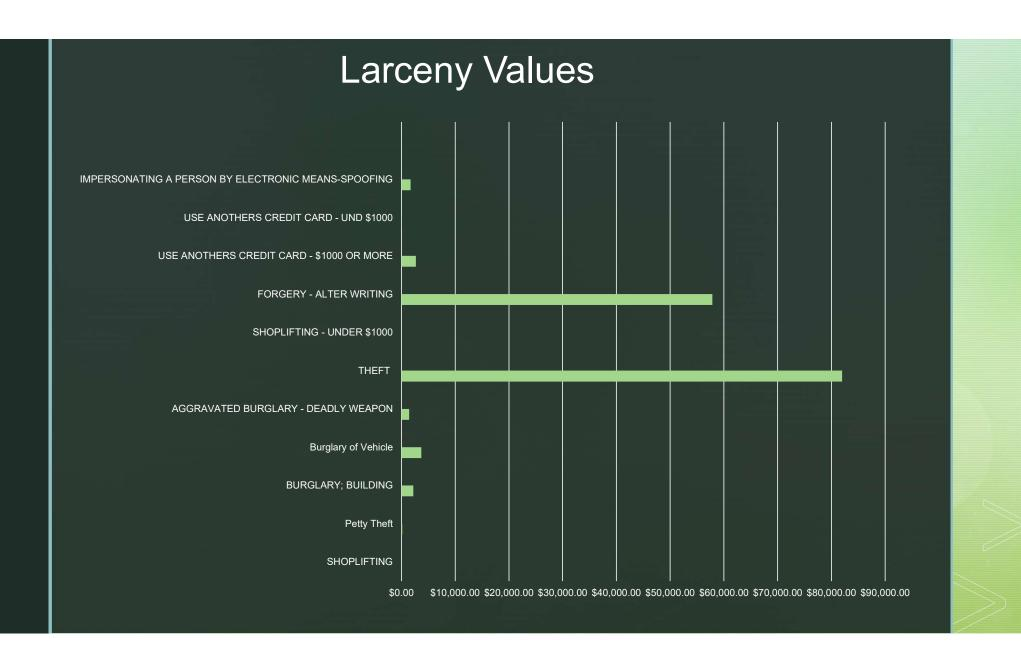




# Crime Statistics

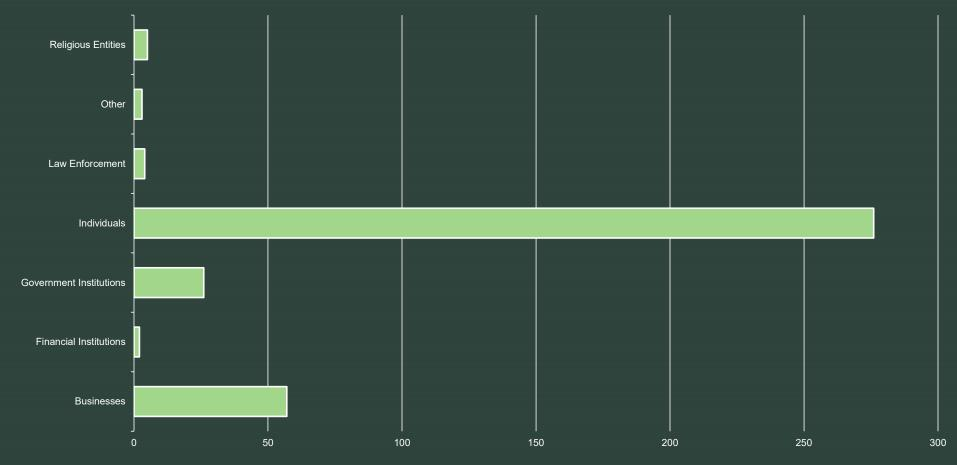






2022	Stolen Value	Recovered Value
Bicycles (4)	\$2,721.00	\$900.00
Building Materials (43)		
Camp/Hunt/Fishing Equip/Supplies (44)	\$205.00	
Clothing/Furs (6)	\$110.00	
Collections/Collectibles (46)		
Computer Hardware/Software (7)	\$111.00	\$1.00
Consumable Goods (8) (2)	\$334.00	\$52.00
Currency (20)	\$128,697.00	\$58,732.00
Drugs/Prescriptions (10)	\$201.00	
Firearms (13)	\$3,175.00	\$625.00
Firearm Accessories		
Fuel (64)	\$359.00	\$29.00
Household Goods (16)	\$266.00	
Jewelry/Precious Metals (17)	\$999.00	
Lawn/Yard/Garden Equipment (68)	\$480.00	
Livestock (18)		
Locally Stolen Motor Veh		
Merchandise (19)	\$390.00	\$60.00
Musical Instruments (72)	\$900.00	
Other (77)	\$1,052.00	\$372.00
Other MV's (24)		
Pets (73)	\$27.00	\$27.00
Photographic/Optical Equipment (74)		
Portable Electronic Communications (75)	\$2,249.00	\$1,800.00
Purses/handbags/wallets (25)	\$100.00	
Televisions/Radios/Stereos/etc (26)		
Tools (36)	\$4,710.00	\$75.00
Vehicle Parts/Accessories (38)	\$3,853.00	\$500.00
Weapons-Other (80)	\$100.00	\$100.00
Totals	\$151,039.00	\$63,273.00

#### Victims of Crimes



# **PPD** Activities



## Faith in Blue






Shield 616 is "a faith-based non-profit organization which utilizes supporters who invest financially but also commit to encouraging and praying for the officers and their families."







### Back the Blue Golf Tournament



### New Members of the PPD in 2022

### CSO Steven Long



### Dispatcher Rachel Smith

